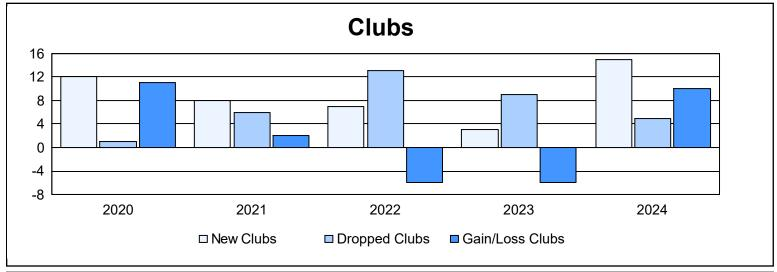
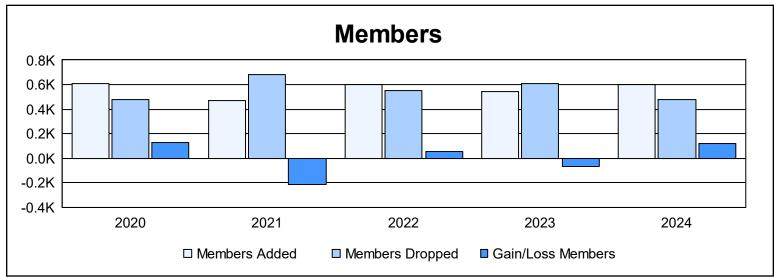
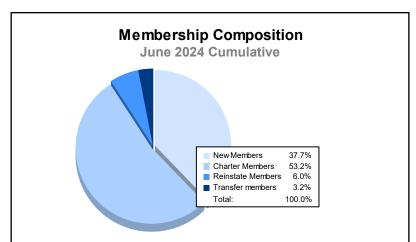
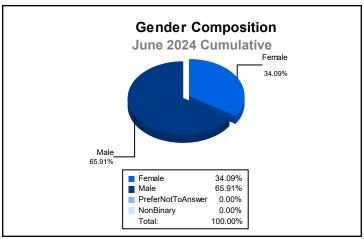
District 321 E As of June 2024 Cumulative

Year	New Clubs	Dropped Clubs	Gain/ Loss Clubs	New Members	Charter Members	Reinstate Members	Transfer Members	Total Member Added	Total Members Dropped	Gain/ Loss Members
2019-2020	12	1	11	294	272	32	7	605	478	127
2020-2021	8	6	2	260	171	30	10	471	684	-213
2021-2022	7	13	-6	388	173	24	19	604	548	56
2022-2023	3	9	-6	378	106	51	5	540	611	-71
2023-2024	15	5	10	227	320	36	19	602	480	122
Average	9	7	2	309	208	35	12	564	560	4









MBR0065 Page 2 of 2 8/14/2024 5:23:37PM